

# 吉利芝車控股有限公司

**GEELYAUTOMOBILE HOLDINGS LIMITED** 

# **Corporate Presentation**

Aug 2018

www.geelyauto.com.hk

#### **Sales Performance**

Jan. - Jul. 2018

Overall: 886,907 units, +43% YoY

**Domestic:** 875,706 units +42% YoY

**Exports:** 11,201 units +130% YoY

A-segment Sedans
(New Emgrand+Vision+Emgrand
GS/GL+Kingkong)

442,270 units +14% YoY

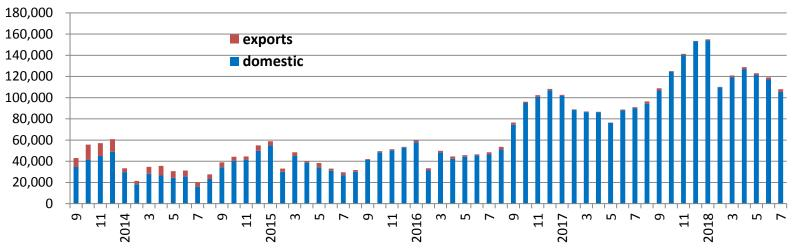
SUVs (Vision SUV+Boyue+X1+X3+S1)

361,842 units +70% YoY

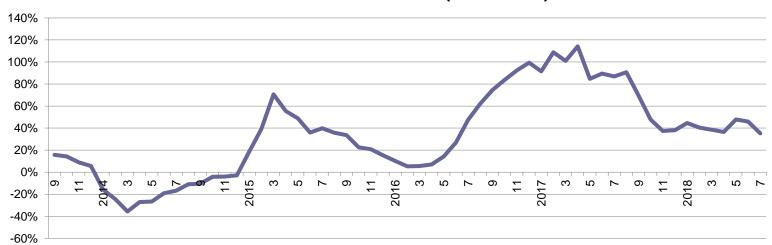


#### **Sales Performance**

#### **Monthly Sales Volume**



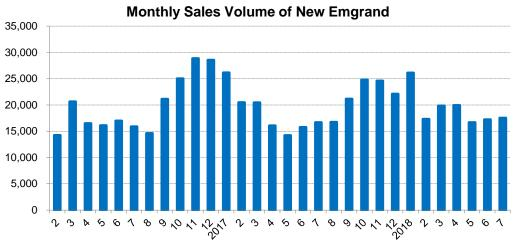
#### **Domestic Sales Volume (3MMA+/-%)**



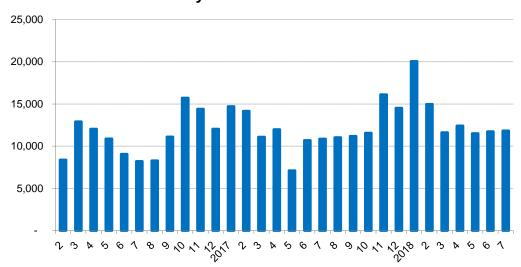


### **Key Model – New Emgrand & Vision**





#### **Monthly Sales Volume of Vision**

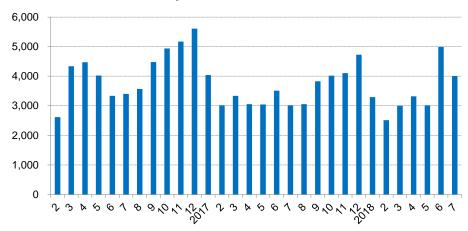




### **Key Model – Borui**



#### Monthly Sales Volume of Borui



**Engine:** 1.8T, 2.4L

**Transmissions**: 6AT

**Dimension:** 4956/1861/1513

Wheelbase: 2850

**Power:** 135Kw (1.8T) **Max. Torque:** 300/1750-4000

N.m/rpm(1.8T)

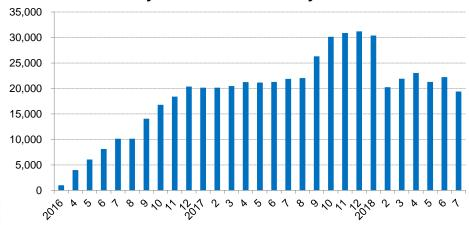
**MSRP:** RMB119,800-179,800



# **Key Model – Boyue**



**Monthly Sales Volume of Boyue** 



**Engine:** 1.8T, 2.0L **Transmissions**: 6MT, 6AT

**Dimension:** 4519/1831/1694

Wheelbase: 2670

**Power:** 135Kw (1.8T) **Max. Torque:** 285/1500-4000

N.m/rpm(1.8T)

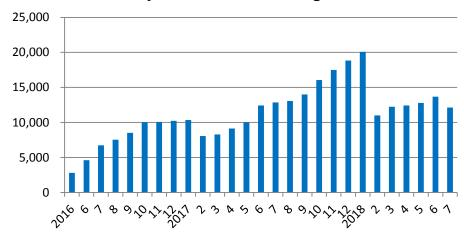
**MSRP:** RMB98,800-159,800



# **Key Model – Emgrand GS**



#### **Monthly Sales Volume of Emgrand GS**



**Engine:** 1.4T, 1.8L **Transmissions**: 6DCT, 6MT

**Dimension:** 4440/1833/1560

Wheelbase: 2700

**Power:** 98kw/5200rpm (1.4T)

**Max. Torque**: 215/2000-4000

N.m/rpm (1.4T)

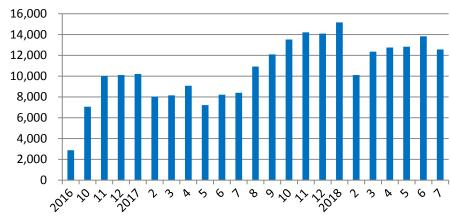
**MSRP:** RMB77,800-116,800



# **Key Model – Emgrand GL**



#### Monthly Sales Volume of Emgrand GL



**Engine:** 1.4T, 1.8L **Transmissions**: 6DCT, 6MT

**Dimension:** 4725/1802/1478

Wheelbase: 2700

**Power:** 98kw/5200rpm (1.4T)

**Max. Torque:** 215/2000-4000

N.m/rpm (1.4T)

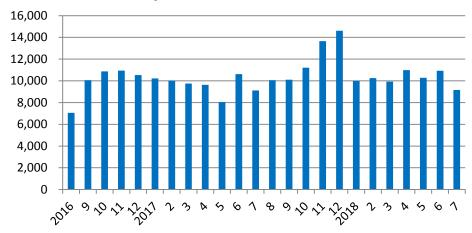
**MSRP:** RMB78,800-115,800



# **Key Model – Vision SUV**



#### **Monthly Sales Volume of Vision SUV**



**Engine:** 1.3T, 1.8L **Transmissions**: CVT, 5MT

**Dimension:** 4500/1834/1707

Wheelbase: 2661

 Power:
 98kw/5500rpm (1.3T)

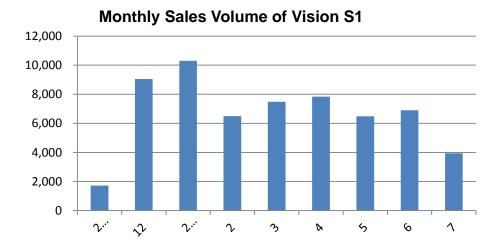
 Max. Torque:
 185/2000-4500N.m/rpm

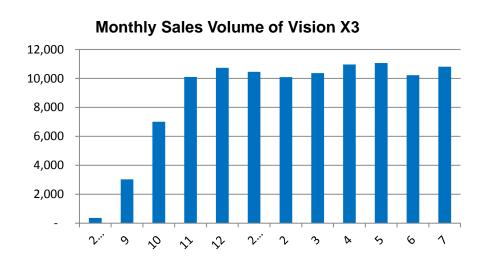
 MSRP:
 RMB74,900-101,900



# **Key Model – Vision X1 & Vision X3**











#### **New Energy Strategy**

**333** 

Energy Efficiency < 5.0L/100Km by 2020



Affordable PHEVs at Prices of Traditional Cars



New Energy Vehicles = 90% of Total Sales (PHEV/HEV:65% EV:35%)



Successful Development of Hydrogen/Metal Fuel Battery Vehicles



Leading New Energy, Smart Car and Light Weight Technologies

Powertrain: 1.5TD+48V BSG +7DCT

1.5TD+EV Motor+7DCT

**Dimension:** 4986/1861/1513

Wheelbase: 2870

**Power:** 142kw/192kw

Max. Torque: 300/425 N.m/rpm

**MSRP:** RMB 136,800-199,800

**Fuel** 5.8L/100km 1.6L/100km

consumption:





#### **New Products**



- 2018 sales volume target at 1,580,000 units (+27% over 2017)
- 2 SUV, 2 Sedan, 2 EV, 1 MPV
- Lynk & Co 02 and 03
- Upgraded versions of existing major models
- New HEV, PHEV models





#### Lynk & Co

- Global brand, Global manufacturing, European design & technologies, Innovative business model
- JV with 5:3:2 share holding structure of the listed group, Volvo Car and the parent group
- Supplement current market coverage by Geely (mass) and Volvo brands (premium), targeting at global high-end market segment
- Supported by new vehicle models developed from CMA
- 2018 over 200 stores in China
- 1Q 2019 in Europe, followed by USA; 10 new models by 2020
- Lynk & Co recorded 12300 unit sales in Jul 2018.





### **Geely iNTEC Structure**

# iN - Intelligent+Integration+IN Trend TEC - Technologhy

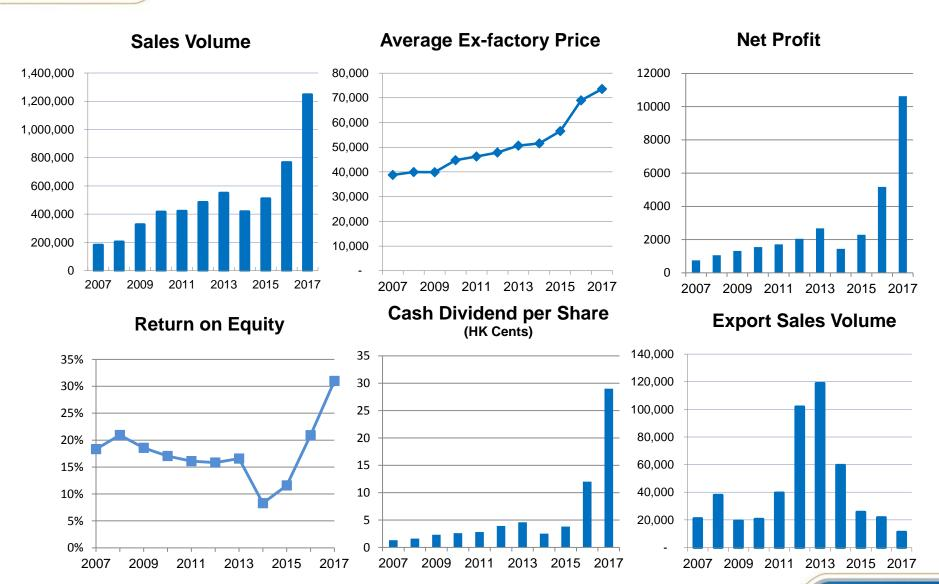
G-POWER	G-SAFETY	G-PILOT	G-NETLINK	G-BLUE
High Efficient Powertrain Technology	Humanism Safety Design	Intellectual Driving Technolgoy	Intellectual Mobility System	Healthy Ecological Techonolgy
<ul> <li>Powertrain system with Intellectual central</li> <li>Control</li> </ul>	<ul> <li>Safety recognition circle</li> <li>Four-dimensional passengers protection system</li> </ul>	<ul> <li>Intellectual driving central controlling system</li> </ul>	<ul> <li>Intelligence- entertainme nt integrated digital tube</li> </ul>	<ul> <li>Ecological         driving tube</li> <li>Interactive         health         sensation         system</li> <li>Blue "heart"         energy         strategy</li> </ul>

#### **Geely GKUI**

- GKUI smart ecosystem comprises:
  - ✓ The cloud storage
  - A desktop similar to your phone
  - ✓ A driver unique ID, safe and reliable
  - ✓ The App ecosystem
- Powerful Speech recognition
- Fast interactive, timely system update
- First installed in 2018 Boyue, and later in all the models



#### **Financial Performance**



#### **Auto Finance Joint Venture**



- Located in Shanghai
- Registered capital increased to RMB 2B
- Commenced operation in September 2015
- Wholesales financing solutions to dealers
- Retail financing solutions to end-customers
- Focusing on Tier-1 & -2 cities initially
- Supporting both Geely and Volvo Car brands
- Progressively covering the whole China market
- 2017 net profit RMB48m



### **Strategy**

Products:	<ul> <li>Platform and modular architecture;</li> <li>Focus on powertrain technology;</li> <li>In-house international design capabilities;</li> <li>Joint product architecture with Volvo Car;</li> <li>Focus on EV, PHEV &amp; HEV to speed up new energy product offerings;</li> <li>Strategic alliance to upgrade technologies</li> </ul>
Services:	<ul> <li>More than 880 dealers in China;</li> <li>20 sales agents, 231 sales and service outlets in 20 oversea countries;</li> <li>Vehicle finance JV with BNP Paribas Personal Finance</li> </ul>
Branding:	<ul><li> "Geely" brand for mass market;</li><li> "Lynk&amp;Co" brand for upper market</li></ul>



# **Geely Automobile in Figures**

Year started:	1998	
Total workforce:	41,600 (on Dec. 31st, 2017)	
Manufacturing facilities:	9 plants in China + 1 JV plant in Belarus	
Products:	10 major models under 5 platforms	
Distribution network:	More than 880 dealers in China; 723 4S dealers and 157 franchisee stores in 23 provinces.	
2017 sales volume:	1,247,116 units (99% in China market)	
2017 revenues:	US\$14.8 billion	
Market Capitalization:	US\$ 21 billion (on Jul 31st, 2018)	



#### **Important Notice**

The information contained herein is meant for presentation purposes only and may not be used and relied upon by any other party. It is not to be taken in substitution for the exercise of judgement. You shall be solely responsible for making your own independent investigation of the merits of the discussions mentioned in this presentation. Geely Automobile Holdings Limited does not make any representations, warranty or guarantee as to the accuracy, completeness or correctness of the contents contained herein. The reproduction and/or dissemination of the contents herein is prohibited without our prior approval. Geely Automobile Holdings Limited and its officers, directors and employees accept no liability whatsoever for any direct or consequential loss howsoever arising from any use of this presentation or further communication given in relation to this presentation or its contents or otherwise arising in connection therewith.

Note: Sources of all data contained in this presentation are from Geely Automobile Holdings Ltd., except specified otherwise.